

Welcome to
Parentapps Connect

www.parentapps.co.uk

t: 0800 195 0279

e: info@parentapps.co.uk





Parentapps Connect

You will receive a personal invite from your school to activate your Parentapps Connect Account





You should have received an invitation from your school to activate your Parentapps Connect account. If you have not yet received your invitation, please contact the school directly.

STEP 1

Refer to the invitation you received via email or text and click the activation link which says 'Accept Invitation'.

STEP 2

The information will auto-populate into the relevant fields, click 'Activate'.

STEP 3

Create a password, the password should contain '1 Capital Letter' and also contain '1 Numerical Character'.

STEP 4

Well done, your Parentapps Connect account is now 'Active'. Please proceed to downloading Parentapps Connect on your mobile device via the app store links.





You should now have the latest version of Parentapps Connect downloaded onto your mobile device. If you wish to log into Parentapps Connect on multiple devices, simply follow these steps on both devices.

STEP 1

Open Parentapps Connect on your mobile device and click the blue 'Login' button.

STEP 2

Search for your school using the search box at the top of the screen. The school's logo will appear in your search, please click your 'School Logo'.

STEP 3

Now you can sign into your school's Parentapps Connect app using your **Email Address** and **Password** you created during the activation process.

YOU'RE IN!

Well done, you have now successfully logged into your school's Parentapps Connect app and should now receive all communications regarding your child.





WHAT DOES THIS MEAN?

You can be signed into multiple accounts on Parentapps Connect! If you have multiple children in different schools, you will receive two seperate invitations, both can be activated using the same step-by-step process. This means that you can receive communication from seperate schools seamlessly in the app.

INSTRUCTIONS

Parentapps Connect should already be downloaded onto your mobile device. Please refer to your invitation(s) and click 'Accept Invitation'. This will automatically populate the registration details into your app and you should be able to follow the same step-by-step process as your first activation.

SUPPORT

If you are having trouble activating your Parentapps Connect Account, visit **supporthub**. **parentapps.co.uk** or get in touch with our Support Team on **0151 728 3460**.



Dear Parents,

please follow these steps to ACTIVATE your account the first time you use Parentapps Connect. Start by clicking '**Accept Invitation**' on the invitation you received from the school.

If you have not yet received an invitation, please contact the school directly.



Hello, Harry Huntington

You have been invited by Becca School Demo to set up a Parentapps Connect account. Once you have registered your account you will be prompted to download the Parentapps Connect App. Type in the name or postcode of your organisation and enter your email and password to log in.

The app will give you access to important information such as messages, term dates, events, letters, consent forms, latest news and much more.

Simply click the Accept Invitation button to register

Accept Invitation

If the button above doesn't work, copy and paste the following link into your browser

https://beccaschooldemo.parentapps-connect.co.uk/web/activate?email=harry%40parentapps.co.uk&unique_id=jz8LJkSs

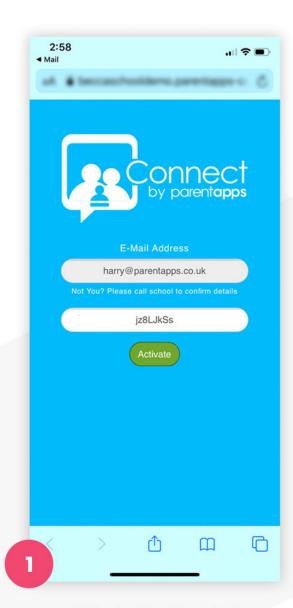
Should you need to enter it, your personal invite code is: **jz8LJkSs**



Email: support@parentapps.co.uk

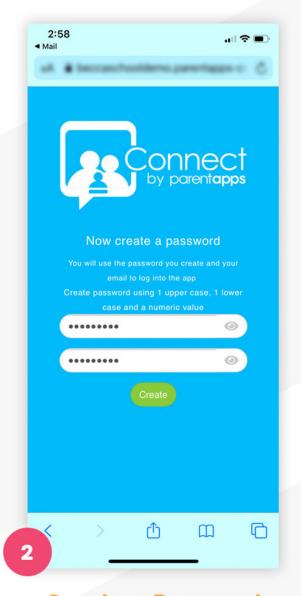
Website: www.parentapps.co.uk

© ParentApps Connect. All rights reserved.

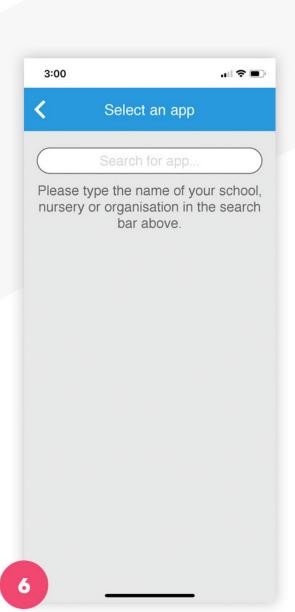


Click 'Activate'






Create a Password



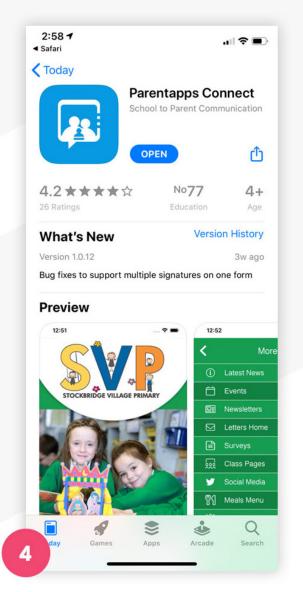





Your Account is Active



Login Using Your Details



Download PA Connect




You Are Now Logged In!

Parentapps Connect is packed with lots of useful features that will help streamline communication between parents and the school

Keeping you Connected



Push Notifications



Update Details



Term Dates & Events



Absence Reporting



Newsletters & Letters



GDPR Compliant



Consent Forms



2 Step Authentication



Online Surveys



Connect Multiple Family Members



Class Pages



Dedicated Support Team





Why do schools change to mobile communication methods?

- Parents rarely visit the school website
- Paper Expensive, time consuming, not eco friendly, don't arrive home, don't get read, often come back in child's bag.
- Text Message Expensive, limited on characters, only goes to one primary contact, doesn't link to anything, parent's change their number and is old technology!
- Email Problem, getting everyone's email address, parents don't read them, we all get too much email, goes into junk, can't rely on when it will get read.
- Social Media has Low take up, parents wary of social media, open to other people other than parents, better for marketing the school.





Safeguarding & Data Protection

- Secure Electronic Consent Forms
- Password-Protected Accounts
- Secure UK-Based Hosting & Security
- Completely GDPR Compliant





- Direct 0800 telephone support
- Online Chat facility via our website
- Email support using our ticketing system
- Instructions for parents via our Support Hub

supporthub.parentapps.co.uk

We Ive in c connected

We use Apps for everything!



Download FREE from the app store today!

parentapps.co.uk

t: 0800 195 0279

e: info@parentapps.co.uk